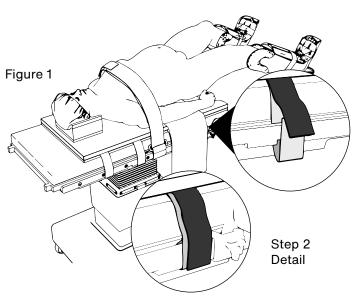
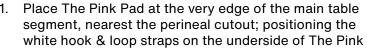
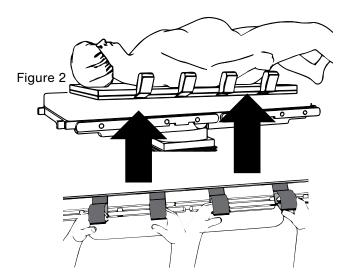
Instructions for Use: Pink Pad® - Safe Assist







If two sets of hands per side are not available, one individual can effectively lift the patient using the straps beneath the scapula and sacrum

Pad in direct contact with the table pad surface. **IMPORTANT: DO NOT** use any table covers, linens, other transfer devices or materials between The Pink Pad and the surface of the surgical table. The Pink Pad must contact the surface of the table pad. "This Side Up" tags should be facing upward.

- 2. Align the patient with the perineal cutout.
- 3. After intubating the patient, adjust patient and pad to the desired position IMPORTANT THE PATIENT'S SKIN MUST MAKE DIRECT CONTACT WITH THE PINK PAD. The skin of the scapula Region and Sacrum must contact the pad surface. Do not drag the patient on the Pink Pad.

IMPORTANT - TO ADJUST THE PATIENT AND PAD, LIFT STRAIGHT UP ON THE PINK PAD'S BLACK POSITIONING STRAPS, ONCE THE TENSION BETWEEN THE PAD AND TABLE IS BROKEN, THE PATIENT CAN BE SAFELY REPOSITIONED. DO NOT ATTEMPT TO DRAG THE PAD UNDER THE FULL WEIGHT OF THE PATIENT.

- 4. Attach the white hook & loop straps of the Pink Pad to the surgical table rails by looping under the rail, as shown, and affixing the ends of the hook & loop to each other.
- 5. Tuck patient arms per hospital protocol.
- 6. Attach the body strap as follows:
 - A. Place the strap component with the small hook & loop square around the table's accessory rail and through the strap buckle.
 - B. Repeat the above step on the other side of the table, with the remaining strap component/hook & loop's surface facing downward. Join straps together.

ATTENTION:

- 1. Before using The Pink Pad, ensure that the O.R. table pad is securely affixed to the O.R. table, and is clean and free of residue.
- 2. Make sure the white straps are not affixed to the table rails prior to positioning and moving a patient.
- 3. Be sure to follow your facility's policies and guidelines for frequency of patient monitoring. Check skin for integrity and proper circulation. Product is to be used by licensed medical professionals only.
- 4. Care should be taken to safeguard The Pink Pad from exposure to prep solutions.
- 5. Handling & Storage: During ALL handling and storage, assure that the pad is flat. Do not roll or fold the pad.



United States 8,464,720; 8,511,314; 9,161,876; 9,750,656; 9,782,287

Patents in the

xodus medical.com info@xodus medical.com







LITIFUPP079 R1 3/14/2022

