INSTRUCTIONS FOR USE: Safety Scapel

Blade Attachment

1A-B. Grasp blade cartridge by tab of safety cover. With ruler side of handle facing you, insert handle into blade cartridge between center slots.

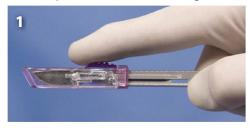
2A-B. While holding tab, lift cartridge up and out of safety cover to free attached cartridge.





Exposing Blade

1. Depress top button of cartridge shield.



Covering Blade

1. Depress top button of cartridge shield.



Ejecting Blade Cartridge

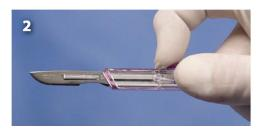
1. Depress release button on side of cartridge shield.



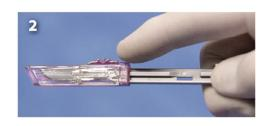




2. Slide back until it locks for full blade exposure.



2. Slide cover forward until it locks to cover blade.



2. Slide cartridge forward to eject



LITIFUSS001 R8 6/2/2021

















