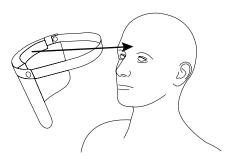
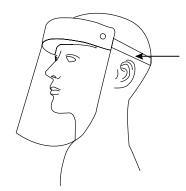
INSTRUCTIONS FOR USE: XODUS MEDICAL FACE PROTECTION

(kit may not contain all products listed below)

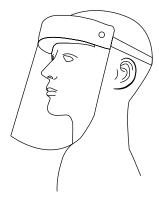
Placing On The Head



Using one hand grasping the shield where the strap meets the shield, place the shield foam front against your forehead at a location above the eyebrows.



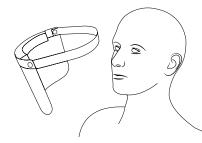
While holding the foam front against your forehead, using your second hand, secure the elastic band around the back of your head so that the foam rests on your forehead.



Once shield is situated in a comfortable position, make sure the shield covers the front and sides of the head and that no areas are left uncovered.

4.

Adjust the Face Protection Shield as needed to maintain proper coverage.



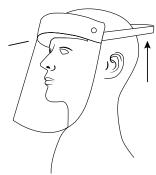
Pull the shield away from your face.

4.

scratches

Dispose of the shield according to hospital protocol for the device.

Removing From The Head



Using one hand, grasp the front of the Face Protection Shield at the where the strap meets the shield.

2.

With your second hand, grasp the rear of the elastic band and lift the elastic band upward and forward above your head.

When Using Your Face Mask:

- 1. Wear the face protection shield in addition to other personal protective equipment
- 2. Replace if wet
- 3. Avoid exposure to high heat
 - **XODUS MEDICAL**











6. Avoid exposure to high heat

5. Do not share with others



4. Handle gently to prevent drops and







LITIFUFS001 R1 6/2/2021



Making Surgery Safer™

xodusmedical.com info@xodusmedical.com **FDA REGISTERED**



EMERGO EUROPE Prinsessegracht 20 2514 AP The Hague